Phone: (831) 726-3155 + FAX: (831) 726-3951

www.aromaswaterdistrict.org



## REGULAR MEETING OF THE BOARD OF DIRECTORS

# **AGENDA**

TUESDAY, August 22, 2023, 7:00 PM

The Aromas Water District Board of Directors meeting will be held at the District office. Staff and the public may attend the meeting remotely or in person. Public participation is encouraged – remote participation instructions are on the following page.

President- Vicki Morris Vice President- Wayne Holman Director- Wayne Norton Director- Timothy Powers Director- Seth Capron General Manager- Robert Johnson

#### I. CALL TO ORDER

- II. <u>ROLL CALL OF DIRECTORS:</u> President Vicki Morris and Vice President Wayne Holman, Directors Wayne Norton, Timothy Powers, and Seth Capron.
- III. PLEDGE OF ALLEGIANCE
- IV. STATEMENTS OF DISQUALIFICATION
- V. ADDITIONS AND DELETIONS
- VI. REPORT OUT FROM CLOSED SESSION ON JULY 25, 2023
- VII. MINUTES: Review the Minutes of July 25, 2023, Regular Board Meeting for Board approval. p.3-5
- VIII. <u>ORAL COMMUNICATION:</u> Anyone wishing to address the Board on informational items, staff reports or matters not listed on the agenda may do so. Please limit your comment to three (3) minutes. The public may comment on listed Action and Public Hearing items at the time they are considered by the Board.

### IX. PRESENTATIONS & REPORTS

- A. PRESENTATIONS
- B. DIRECTORS' REPORTS
- C. ATTORNEY'S REPORT
- D. MANAGER'S REPORT
- E. CORRESPONDENCE

p. 6-9

p.10

## X. <u>ACTION ITEMS:</u>

## A. Financial Reports for the Month of July 2023.

Including both Assessment Districts, the financial reports show a Total revenue of \$233,344.28; Total expenditures were \$298,295.64 between July 18, 2023, and August 14, 2023. These financials and monthly expenditures will be presented for discussion and Board approval.

p.11-16

### XI. <u>FUTURE MEETINGS & AGENDA ITEMS</u> – Next meeting – September 26, 2023

## XII. CLOSED SESSION

Pursuant to California Government Code section 54956.8,

- A) Concerning real property located at 300 Aromas Road, owned by the Aromas Community Center Foundation (ACCF),
- B) Negotiations regarding Searle Road Group water acquisition, and
- C) Concerning real property located at 0 Quarry Road, owned by Driscoll's Business Affiliates.

Provide Robert Johnson, District Negotiator, with directions on price, terms and possible next steps.

#### XIII. RETURN TO OPEN SESSION

## XIV. ADJOURNMENT

Next Res. # 2023-06

Phone: (831) 726-3155 + FAX: (831) 726-3951

www.aromaswaterdistrict.org



# **Meeting Attendance Instructions**

The public may participate in the District's Board meeting either in person, or by teleconference / web conference via the instructions provided below. In person attendees will be subject to current mask and distancing protocols.

The meeting materials will be available for download from the District's website at:

# www.aromaswaterdistrict.org

For those who choose to attend this meeting via Zoom will be muted by default. To join the meeting from a computer, tablet, or smartphone via the Zoom app (free at <a href="http://www.zoom.us">http://www.zoom.us</a>), click the link on the meeting date and time: <a href="https://us02web.zoom.us/j/85306490475">https://us02web.zoom.us/j/85306490475</a>

If you do not have speakers or a microphone on your computer, you can dial in for audio.

## Call **(669) 900.9128 and enter the Webinar ID:** <u>85306490475</u>

If you would like to speak during the public comment portion of the meeting, you have the following options:

- 1. <u>Online</u> raise your hand or use the Q&A panel to submit written comments.
- 2. **Phone** press \*9 to raise your hand, \*6 to send a request to be unmuted to submit verbal comments.

The meeting officially will start at 7:00pm, though remote access will be open 15 minutes before the start of the meeting.

Public engagement is important to the District.

# Minutes of the Regular Meeting of the Aromas Water District Board of Directors July 25, 2023

- I. CALL TO ORDER. The regular meeting of the Aromas Water District Board of Directors was called to order by President Morris on Tuesday, July 25, 2023, at 7:00 p.m. in a hybrid setting; attendees were present in the Board Room, and online via Zoom.
- II. ROLL CALL. President Morris, Vice-President Holman and Directors Norton, and Capron were present in the Board Room along with General Manager Johnson. Counsel Bosso attended via Zoom. Director Powers was absent.
- III. PLEDGE OF ALLEGIANCE. President Morris led the pledge of allegiance.
- IV. STATEMENTS OF DISQUALIFICATION. There were no statements of disqualification.
- V. ADDITIONS AND DELETIONS. There were no additions or deletions.
- VI. MINUTES. The minutes of the June 27, 2023, Board Meeting were presented for review and approval. Director Capron moved for approval of the minutes; Director Holman seconded. Minutes were unanimously approved by the Directors who were present: Morris, Holman, Norton, and Capron.
- VII. ORAL COMMUNICATION. There were no public comments.

#### VIII. PRESENTATIONS & REPORTS

- **A. Attorney's Report.** Counsel Bosso reported on the state's new standards for Chromium Six, and reiterated that the District is lucky to not have that present in its water. He also mentioned the attempt to change the pre-1914 water rights statutes; and that that effort has been extended for another year.
- B. Manager's Report:

#### **OPERATIONS & MAINTENANCE**

#### **Production & Well Levels**

Total production in June 2023 was 9,264,210 gallons; roughly 14% higher than May's production, and 23% lower than June's average production. The daily average production was 308,807 gallons.

The District has 975 total connected meters – one new connection on Cole Road was installed.

San Juan and Carpenteria wells were operated the entire month and Pleasant Acres well was not operated at all this month. All water testing reports were filed on time and showed satisfactory results.

Operational well levels: Carpenteria and San Juan wells were down two feet and three feet respectively. Observational wells: Marshall Well was down three feet and Aimee Meadows was down seven feet.

#### **INCIDENTS**

There were no incidents since the previous Board meeting.

#### **ADMINISTRATIVE**

#### Staff & Board Recognition

GM Johnson reported on the following staff activities: 1) CSR Bowman and MA Giron have been putting the Interim Testing (pre-Audit) paperwork together, 2) Cooky Hurst, our new Accounting Clerk, is learning more about her position, 3) Chief Operator (CO) DeAlba and Operator Smith completed the installation at 1081 Cole Road, 4) GM Johnson and the PVWMA Board Chair met with San Benito County's CAO and Planning Director regarding the new annexation agreement, and 5) GM Johnson has secured the contractors for the tank cleaning effort this August.

### Conservation & Rainfall

The beginning of the new rainfall year was on October 1, 2022. Since then 38.52 inches of precipitation has been recorded by the rain gauge at Chittenden Pass, with no rain falling in June.

#### **PROJECTS**

# Orchard Hill Road proposed annexation progress

The group of residents has the information developed by the financial advisors, and are currently working through it. The group will provide information to the folks who may want to be a part of the project. The District has informed the group that if no progress is achieved in the near future, the temporary water service will be terminated in October.

#### **Cole and Rocks Road Annexation**

With the annexation complete, customers are now eligible to be connected, if they choose. Actually about four or five connections have been installed or will be in the near future.

#### **New Water Source**

This matter was discussed in the June Closed Session, and the General Manager was given direction.

#### Follow-up on the Kang Annexation effort

The Kang Annexation, approved by the District Board in November 2022, went to the PVWMA Board of Directors for approval on March 15, 2023. The PVWMA Board tabled the matter, due to concerns regarding new construction with no water source identified.

The PVWMA policy for District annexations was approved and recently shared with the San Benito County CAO and Planning Director to be sure all entities involved have the same information.

#### Rancho Larios Water Tank Road reseal

District operators noticed that the Rancho Larios subdivision was resealing all their roads. Staff observed the contractors' work and was impressed with it to the point that the District hired them to reseal the Rancho Larios Water Tank access road. The contractors were brought on board and completed the work in just a few days time.

#### C. Correspondence:

GM Johnson went through the monthly correspondence list and provided information on specific items.

(continued on next page)

#### IX. ACTION ITEMS

#### A. Financial Reports for the Month of June 2023

Total Assets / Liabilities & Equity are \$16,312,676.36. In the P&L Report, Revenue for June was \$210,151.99. Total Expenditures were \$165,798.87 between June 20 and July 17, 2023.

On the graphical representation of the Profit and Loss statement, June's revenue was 0.9% lower than year-to-date budgeted revenue. On the other hand, June's Expenditures were 1% higher than year-to-date budgeted expenditures.

President Morris moved to adopt the Financial Reports as presented; seconded by Director Norton. With Directors Morris, Holman, Norton, and Capron present, the Financial Reports were unanimously accepted.

#### XI. FUTURE MEETINGS & AGENDA ITEMS.

The next meeting date will be Tuesday, August 22, 2023, at the District office. At that meeting, there may be another Closed Session related to continuing the discussion regarding well site options.

#### XII. ADJOURNMENT OF REGULAR MEETING TO CLOSED SESSION.

The regular meeting was adjourned at 7:40pm.

#### XIII. CLOSED SESSION.

Closed Session discussion of real property negotiations occurred.

## XIV. RETURN TO OPEN SESSION.

The Board returned to Open Session at 8:50pm.

### XV. REPORT OUT FROM CLOSED SESSION.

The General Manager was given direction related to real property negotiations

#### XVI. ADJOURNMENT.

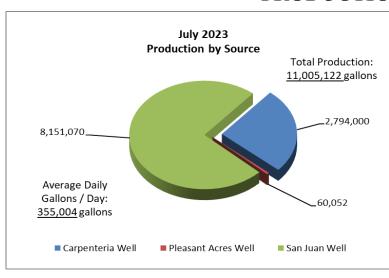
President Morris adjourned this meeting at 8:52pm.

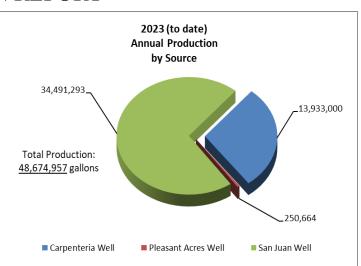
Read and approved by:				
	President, Vicki Morris		Board Secretary, Robert Johnson	
Date:		Date:		

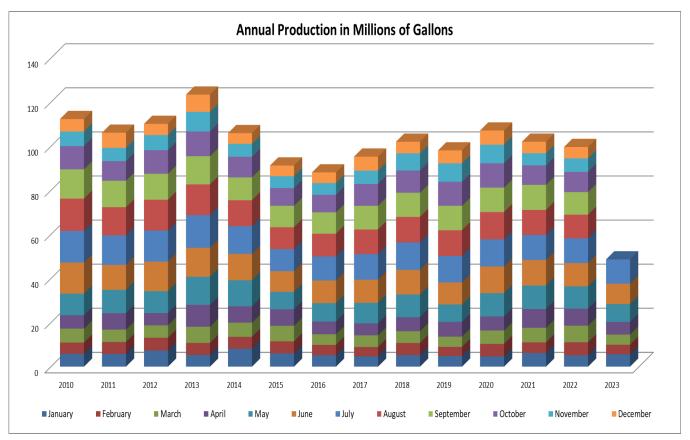
# General Manager's Report July 2023



# PRODUCTION REPORT







Totals	2012	2013	2014	2015	2016	2017	2018	2019	2020	2021	2022	2023
Million Gal	110.17	123.42	105.97	91.27	88.152	95.304	102.07	98.141	107.1	102.07	99.69	48.67
Acre Ft	338.05	378.7	325.16	280.05	270.49	292.43	313.18	301.13	328.8	313.19	305.89	149.34

# OPERATIONS AND MAINTENANCE REPORT

#### **OPERATIONS:**

- There are 975 meters installed.
- San Juan well was operated the entire month, while Carpenteria well was operated 27 days, then was taken offline for repairs, and Pleasant Acres well was operated only one day.
- Water Treatment Plant: finished water was free of both iron and manganese this month.
- Distribution testing for total Coliform; all samples were negative.
- All monthly DWR reports on Coliform, and Fe / Mn were filed on time.
- WTP filters are backwashed when necessary.
- Monthly Generator in-house 15-minute testing under load.
- Monthly well-level monitoring (see chart following this report in Board Packet).

#### **MAINTENANCE:**

- Preventative maintenance and flushing were performed, as needed.
- Chlorine chemical pump maintenance and analyzer maintenance at all wells was performed.
- Additional maintenance tasks are being performed as time allows.

#### **INCIDENTS:**

• None – at the time of this writing.

## ADMINISTRATIVE REPORT

#### **STAFF & BOARD RECOGNITION:**

- CSR Bowman and MA Giron prepared well for the Interim Testing (pre-Audit) effort last month and the results showed that the District is tracking our financial information well.
- Accounting Clerk (AC) Cooky Hurst is continuing to learn as she is exposed to all the different functions of her position.
- Chief Operator (CO) DeAlba and Operator Smith have been working to keep the system running effectively with the Carpenteria well offline.
- CO DeAlba worked long days with the Water Tank Cleaners on August 11 and 14 to complete the tank cleaning effort in the time proposed.

### **CONSERVATION UPDATE:**

July's 2023 water usage figures indicated an increase in water use when compared to June's water use: an increase of 1,740,912 gallons, or roughly 21%.

October 1, 2022, marked the start of a new water year. As of the date of this report (August 17), the rain gauge at Chittenden Pass has recorded 38.52 inches of precipitation for this water year, with no rain this month. As a reminder, last year's precipitation total (October 2021 to September 2022) was 16.60 inches.

#### **PROJECTS:**

### 1. Response to COVID-19 virus

Staff have been staying current on the ever-changing COVID-19 situation. Governor Newsom called the COVID Emergency over as of February 28, 2023. Staff will continue to monitor the situation and adjust accordingly.

In the last two months, COVID cases in California are on the rise.

## 2. Orchard Hill Road proposed annexation progress

GM Johnson has provided the financial advisor's information to help develop the most accurate information regarding the costs of the project. This information has been passed on to the spokesperson for the group's consideration. Staff has reached out to the group regarding next steps or ending the temporary water service in October 2023. Nothing new to report.

#### 3. Cole Road / Rocks Road Annexation Effort

Installations have begun along Cole Road and Rocks Road. The most recent connection was on Cole Road, which occurred after two installations were completed on Rocks Road.

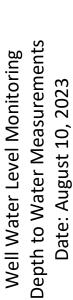
### 4. Finding a New Water Source Project

Staff was given additional direction at the July Closed Session meeting and is moving forward in that direction. This matter will be discussed further during the Closed Session tonight.

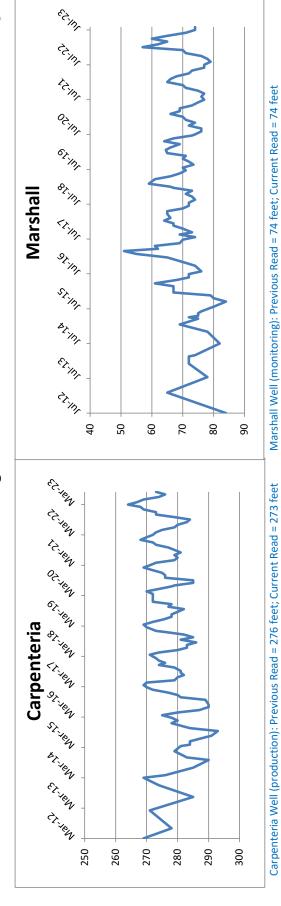
# 5. Follow-up on the Kang Annexation effort

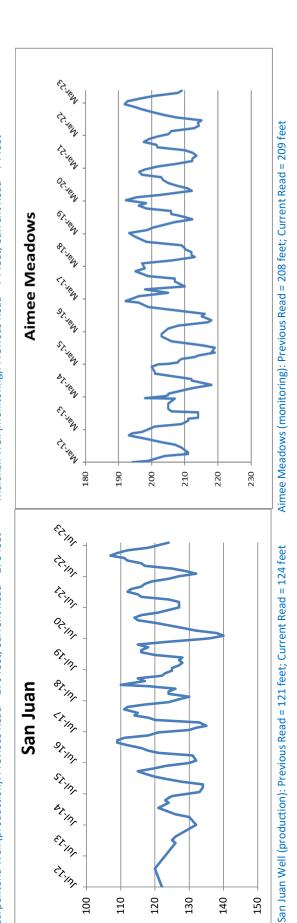
The Kang Annexation, approved by the District Board in November 2022, went to the PVWMA Board of Directors for approval on March 15, 2023. After additional discussion and another PVWMA Board meeting, the Kang annexation was approved to move forward to San Benito LAFCo. Nothing new to report.

Robert Johnson General Manager August 17, 2023









# **CORRESPONDENCE LIST: 07/19/2023 – 08/15/2023**

DATE	TYPE	ТО	FROM	SUBJECT
07/24/23	Е	R. Johnson, AWD	S. Muhammad, SB Co RMA	EP23-00103, 400 Forest Road
07/31/23	Е	D. Katada, SB Co RMA	R. Johnson, AWD	Connection installation at 400 Forest Rd.
07/31/23	Е	C. Reyes, 1600 Rocks Road	R. Johnson, AWD	Invoice for connection installation
08/03/23	Е	R. Johnson, AWD	T. Domingos, West Valley	Document for Signature (754 Carr)
08/07/23	Е	SWRCB, DDW	R. Johnson, AWD	SOC Waiver Request (form attached)
08/07/23	Е	R. Johnson, AWD	SWRCB, DDW	Acknowledged Receipt (of above)
08/08/23	Е	P. Kibel, Searle Group	R. Johnson, AWD	Searle Proposal to AWD
08/11/23	Е	SWRCB, DDW	E. Girõn, AWD	August Summary of Coliform Monitoring
08/11/23	Е	SWRCB, DDW	E. Girõn, AWD	Monthly Fe & Mn Field Test Results
08/14/23	Е	R. Johnson, AWD	P. Kibel, Searle Group	Searle Proposal to AWD
08/14/23	Е	R. Johnson, AWD	B. Driscoll, Driscoll Family Farms	Potential well on Driscoll Business Affiliates Property, Aromas
08/14/23	Е	B. Driscoll, Driscoll Family Farms	R. Johnson, AWD	Potential well on Driscoll Business Affiliates Property, Aromas
08/15/23	Е	R. Johnson, AWD	H. Vanoli, Salinas Pump	Salinas Pump Proposal (updated)

11:01 AM 08/18/23 **Accrual Basis** 

# Aromas Water District Balance Sheet Prev Year Comparison As of July 31, 2023

ASSETS Current Assets Checking/Savings US Checking 1715 US BANK Money Market 1842 US BANK Money Market 1842 A66,955.35 685,694.60 LAIF-State of Ca xx-05 Petty Cash 100.00 Assessment District Banks OAWA US Bank 102 Reserve OAWA US Bank 101 Redemption OAWA US Bank Checking 0664 Oakridge US BANK Checking 0701 ASSESSMENT DISTRICT BANKS Total Checking/Savings Accounts Receivable 1200 · Accounts Rece- Spec Proj/Taxes 1292 · Accounts Rec - USDA Loan 1291 · Accounts Rece- VSDA Loan 1291 · Accounts Rece- Orchard Acres 1292 · Accounts Rec - Orchard Acres 1292 · Accounts Rec - Orchard Acres 1292 · Accounts Receivable 1200 · Accounts Receivable 1290 · Accounts Receivable 1290 · Accounts Receivable 1291 · Accounts Receivable 1292 · Accounts Receivable 1292 · Accounts Receivable 1293 · Accounts Receivable 1294 · Accounts Receivable 1295 · Accounts Receivable 1296 · Accounts Receivable 1296 · Accounts Receivable 1297 · Accounts Receivable 1298 · Accounts Receivable 1298 · Accounts Receivable 1299 · Accounts Receivable 1290 · Accounts Receivable 1290 · Accounts Receivable 1296 · Accounts Receivable 1297 · Accounts Receivable 1298 · Accounts Receivable 1298 · Accounts Receivable 1298 · Accounts Receivable 1299 · Accounts Receivable 1290 · Accounts Receivable 1290 · Accounts Receivable 1290 · Accounts Receivable 1296 · Accounts Receivable 1297 · Accounts Receivable 1298 · Inventory 1799 · Ges 1200 · Accounts Receivable 1200 · Accounts Receivable 1201 · Accounts Receivable 1201 · Accounts Receivable 1202 · Accounts Receivable 1203 · Accounts Receivable 1204 · Accounts Receivable 1205 · Accounts Receivable 1207 · Accounts Receivable 1208 · Accounts Receivable 1209 · Accounts Receivable 1209 · Accounts Receivable 1200 · Accounts Receivable		Jul 31, 23	Jul 31, 22
Current Assets Checking/Savings US Checking 1715 US BANK Money Market 1842 A 66,955.35 Entry Cash Double Cash OAWA US Bank 102 Reserve OAWA US Bank 101 Redemption OAWA US Bank 101 Redemption OAWA US Bank Checking 0664 A34,886.40 A34,886.40 A37,261.90 Assessment District Banks Oakridge US BANK Checking 0701 Total Assessment District Banks  Total Checking/Savings T,714,718.47 T,830,783.93 Accounts Receivable 1200 - Accounts Rec - Spec Proj/Taxes 1292 - Accounts Receivable 1293 - Accounts Receivable 1294 - Accounts Receivable 1295 - Accounts Receivable 1295 - Accounts Receivable 1296 - Accounts Receivable 1296 - Accounts Receivable 1297 - Accounts Receivable 1298 - Accounts Receivable 1298 - Accounts Receivable 1299 - Accounts Receivable 1299 - Accounts Receivable 1290 - A	ASSETS		
US Checking 1715			
US Checking 1715	Checking/Savings		
LAIF-State of Ca xx-05   6,688,795.67   6,528,176.05   Petty Cash   100.00   100.00   Assessment District Banks   0AWA US Bank 101 Redemption   2,710.79   0.00   0AWA US Bank 101 Redemption   2,710.79   0.00   0AWA US Bank 101 Redemption   2,710.79   0.00   0AWA US Bank Checking 0664   34,886.40   45,336.67   0Akridge US BANK Checking 0701   437,261.90   444,699.60   Total Assessment District Banks   511,821.21   528,302.00   Total Checking/Savings   7,714,718.47   7,830,783.93   Accounts Receivable   1200 · Accounts Rec - Spec Proj/Taxes   83,756.91   10,343.67   Total Accounts Receivable   83,756.91   10,343.67   Other Current Assets   1292 · Accounts Rec - USDA Loan   1,988,523.73   1,988,523.73   1291 · Accounts Rec - Orchard Acres   296,431.41   296,431.41   296,431.41   296,431.41   296,431.41   128 · Inventory   77,997.68   77,997.68   1200.1 · Accounts Receivable—UBMax   182,873.21   187,106.22   1201.9 · Less Allowance for doubtful Acc   -500.00   -500.00   -500.00   Total Other Current Assets   10,364,763.93   10,404,983.78   Fixed Assets   1900 · Water System   12,307,942.91   12,255,295.87   1910 · Construction in Progress   295,184.86   73,835.95   1915 · Office Equipment & Fixtures   93,467.05   93,467.05   1980 · District Vehicles   117,577.39   117,577.39   197,577.39   1990 · Land and Easements   331,195.78   331,195.78   1999 · Less Accum Depr Idle Assets   43,400.00   43,400.00   42,400.00   1999 · Less Accum Depr Idle Assets   5,678,212.57   5,941,005.72   Other Assets   Deferred Outflow of Resources   136,914.00   136,914.00   Total Other Assets   136,914.00   136,914.00		47,046.24	88,511.28
Petty Cash         100.00         100.00           Assessment District Banks         0AWA US Bank 102 Reserve         36,962.12         38,265.73           OAWA US Bank 101 Redemption         2,710.79         0.00           OAWA US Bank Checking 0664         34,886.40         45,336.67           Oakridge US BANK Checking 0701         437,261.90         444,699.60           Total Assessment District Banks         511,821.21         528,302.00           Total Checking/Savings         7,714,718.47         7,830,783.93           Accounts Receivable         83,756.91         10,343.67           Total Accounts Receivable         83,756.91         10,343.67           Other Current Assets         1292 · Accounts Rec - USDA Loan         1,988,523.73         1988,523.73           1291 · Accounts Rec - USDA Loan         1,988,523.73         1291 · Accounts Rec - Orchard Acres         296,431.41         296,431.41           Prepaid Insurance         20,962.52         14,297.14         128 · Inventory         77,997.68         77,997.68           1200.1 · Accounts Receivable—UBMax         182,873.21         187,106.22         187,106.22         187,106.22           1201.9 · Less Allowance for doubtful Acc         -500.00         -500.00         -500.00           Total Other Current Assets         10,			685,694.60
Assessment District Banks OAWA US Bank 102 Reserve OAWA US Bank 101 Redemption OAWA US Bank Checking 0664 Oakridge US BANK Checking 0701  Total Assessment District Banks  Total Checking/Savings  Accounts Receivable 1200 · Accounts Rece - Spec Proj/Taxes  Total Accounts Receivable 1292 · Accounts Receivable 1292 · Accounts Receivable 1293 · Accounts Receivable 1294 · Accounts Receivable 1295 · Accounts Receivable 1296 · Accounts Receivable 1297 · Accounts Receivable 1298 · Accounts Receivable 1298 · Accounts Receivable 1299 · Accounts Receivable 1290 · Accounts Receivable 1291 · Accounts Receivable 1292 · Accounts Receivable 1292 · Accounts Receivable 1294 · Accounts Receivable 1295 · Accounts Receivable 1296 · Accounts Receivable 1296 · Accounts Receivable 1297 · Accounts Receivable 1298 · Accounts Receivable 1298 · Accounts Receivable 1298 · Accounts Receivable 1200 · Acc			
OAWA US Bank 102 Reserve         36,962.12         38,265.73           OAWA US Bank 101 Redemption         2,710.79         0.00           OAWA US Bank Checking 0664         34,886.40         45,336.67           Oakridge US BANK Checking 0701         437,261.90         444,699.60           Total Assessment District Banks         511,821.21         528,302.00           Total Checking/Savings         7,714,718.47         7,830,783.93           Accounts Receivable         83,756.91         10,343.67           Total Accounts Receivable         83,756.91         10,343.67           Other Current Assets         1292 · Accounts Rec - USDA Loan         1,988,523.73         1,988,523.73           1291 · Accounts Rec - USDA Loan         1,988,523.73         1,988,523.73         129,6431.41           Prepaid Insurance         20,962.52         14,297.14         128 · Inventory         77,997.68         77,997.68           1200.1 · Accounts Receivable—UBMax         182,873.21         187,106.22         1201.9 · Less Allowance for doubtful Acc         -500.00         -500.00           Total Other Current Assets         2,566,288.55         2,563,856.18           Total Current Assets         10,364,763.93         10,404,983.78           Fixed Assets         12,307,942.91         12,255,295.87			
OAWA US Bank 101 Redemption OAWA US Bank Checking 0664         34,886.40 34,886.40         45,336.67 45,336.67           Oakridge US BANK Checking 0701         437,261.90         444,699.60           Total Assessment District Banks         511,821.21         528,302.00           Total Checking/Savings         7,714,718.47         7,830,783.93           Accounts Receivable 1200 · Accounts Rec - Spec Proj/Taxes         83,756.91         10,343.67           Other Current Assets 1292 · Accounts Rec - USDA Loan 1292 · Accounts Rec - Orchard Acres 1294 · Accounts Rec - Orchard Acres 1295 · Accounts Rec - Orchard Acres 120,962.52         14,297.14 126 · Inventory 17,997.68         17,997.68 17,997.68 1200.1 · Accounts ReceivableUBMax 1200.1 · Accounts ReceivableUBMax 1201.9 · Less Allowance for doubtful Acc 1201.9 · Less Allowance fo	Assessment District Banks		
OAWA US Bank Checking 0664 Oakridge US BANK Checking 0701         34,886,40 437,261.90         45,336,67 444,699.60           Total Assessment District Banks         511,821.21         528,302.00           Total Checking/Savings         7,714,718.47         7,830,783.93           Accounts Receivable 1200 · Accounts Rec - Spec Proj/Taxes         83,756.91         10,343.67           Other Current Assets 1292 · Accounts Rec - USDA Loan 1291 · Accounts Rec - Orchard Acres 296,431.41         1,988,523.73 296,431.41         1,988,523.73 296,431.41         296,431.41 296,431.41           Prepaid Insurance 1200.1 · Accounts ReceivableUBMax 1200.1 · Accounts ReceivableUBMax 1200.1 · Accounts ReceivableUBMax 1201.9 · Less Allowance for doubtful Acc 1200.0 · -500.00         187,106,22 1201.9 · Less Allowance for doubtful Acc 1200.0 · -500.00         -500.00 10,000           Total Other Current Assets 1900 · Water System 1910 · Construction in Progress 1915 · Office Building & Improvements 1990 · Land and Easements 1990 · Land and Easements 1990 · Land and Easements 1990 · Land and Easements 1990 · Land and Easements 1995 · Idle Assets 1990 · Less Accum Depr Idle Assets 1999 · Less Accum Depr Idle Assets 1906 · 17,908,446.75 17,351,127.75         12,255,295.87 17,351,127.75           Total Fixed Assets Deferred Outflow of Resources 136,914.00         136,914.00         136,914.00           Total Other Assets         136,914.00         136,914.00	OAWA US Bank 102 Reserve	36,962.12	38,265.73
Oakridge US BANK Checking 0701         437,261.90         444,699.60           Total Assessment District Banks         511,821.21         528,302.00           Total Checking/Savings         7,714,718.47         7,830,783.93           Accounts Receivable         83,756.91         10,343.67           Total Accounts Receivable         83,756.91         10,343.67           Other Current Assets         1292 · Accounts Rec - USDA Loan         1,988,523.73         1,988,523.73           1291 · Accounts Rec - USDA Loan         1,988,523.73         1,988,523.73           1291 · Accounts Rec - Orchard Acres         296,431.41         296,431.41           Prepaid Insurance         20,962.52         14,297.14           128 · Inventory         77,997.68         77,997.68           1200.1 · Accounts ReceivableUBMax         182,873.21         187,106.22           1201.9 · Less Allowance for doubtful Acc         -500.00         -500.00           Total Other Current Assets         2,566,288.55         2,563,856.18           Total Current Assets         10,364,763.93         10,404,983.78           Fixed Assets         190 · Water System         12,307,942.91         12,255,295.87           1910 · Construction in Progress         295,184.86         73,835.95           1915 · Office Equipment & Fi	OAWA US Bank 101 Redemption	2,710.79	0.00
Total Assessment District Banks         511,821.21         528,302.00           Total Checking/Savings         7,714,718.47         7,830,783.93           Accounts Receivable         1200 · Accounts Rec - Spec Proj/Taxes         83,756.91         10,343.67           Total Accounts Receivable         83,756.91         10,343.67           Other Current Assets         1292 · Accounts Rec - USDA Loan         1,988,523.73         1,988,523.73           1291 · Accounts Rec - Orchard Acres         296,431.41         296,431.41         296,431.41           Prepaid Insurance         20,962.52         14,297.14         128 · Inventory         77,997.68         77,997.68         17,997.68         179.97.68         199.98.28.28         199.98.28.28         199.98.28.28         199.98.28.28         199.98.28.28         199.98.28.28.28         199.99.28.28         199.99.28.28.28 <td< td=""><td></td><td></td><td></td></td<>			
Total Checking/Savings         7,714,718.47         7,830,783.93           Accounts Receivable         83,756.91         10,343.67           Total Accounts Receivable         83,756.91         10,343.67           Other Current Assets         1292 - Accounts Rec - USDA Loan         1,988,523.73         1,988,523.73           1291 - Accounts Rec - Orchard Acres         296,431.41         296,431.41         296,431.41           Prepaid Insurance         20,962.52         14,297.14         128 · Inventory         77,997.68         77,997.68           1200.1 · Accounts ReceivableUBMax         182,873.21         187,106.22         1201.9 · Less Allowance for doubtful Acc         -500.00         -500.00           Total Other Current Assets         2,566,288.55         2,563,856.18         10,364,763.93         10,404,983.78           Fixed Assets         10,364,763.93         10,404,983.78         10,404,983.78           Fixed Assets         12,307,942.91         12,255,295.87         1910 · Construction in Progress         295,184.86         73,835.95         1915 · Office Building & Improvements         440,291.33         419,761.43         1970 · Office Equipment & Fixtures         93,467.05         93,467.05         193,467.05         193,467.05         193,467.05         193,467.05         193,467.05         193,467.05         193,467.05	Oakridge US BANK Checking 0701	437,261.90	444,699.60
Accounts Receivable         1200 · Accounts Rec - Spec Proj/Taxes         83,756.91         10,343.67           Total Accounts Receivable         83,756.91         10,343.67           Other Current Assets         1292 · Accounts Rec - USDA Loan         1,988,523.73         1,988,523.73           1291 · Accounts Rec - Orchard Acres         296,431.41         296,431.41         Pepaid Insurance         20,962.52         14,297.14           128 · Inventory         77,997.68         77,997.68         77,997.68         177,997.68           1200.1 · Accounts ReceivableUBMax         182,873.21         187,106.22         1201.9 · Less Allowance for doubtful Acc         -500.00         -500.00           Total Other Current Assets         2,566,288.55         2,563,856.18           Total Current Assets         10,364,763.93         10,404,983.78           Fixed Assets         100 · Water System         12,307,942.91         12,255,295.87           1910 · Construction in Progress         295,184.86         73,835.95           1915 · Office Building & Improvements         440,291.33         419,761.43           1970 · Office Equipment & Fixtures         93,467.05         93,467.05           1980 · District Vehicles         117,577.39         117,577.39           1995 · Idle Assets         42,400.00         42,400.00	Total Assessment District Banks	511,821.21	528,302.00
1200 · Accounts Rec - Spec Proj/Taxes         83,756.91         10,343.67           Total Accounts Receivable         83,756.91         10,343.67           Other Current Assets         1292 · Accounts Rec - USDA Loan         1,988,523.73         1,988,523.73           1291 · Accounts Rec - Orchard Acres         296,431.41         296,431.41           Prepaid Insurance         20,962.52         14,297.14           128 · Inventory         77,997.68         77,997.68           1200.1 · Accounts ReceivableUBMax         182,873.21         187,106.22           1201.9 · Less Allowance for doubtful Acc         -500.00         -500.00           Total Other Current Assets         2,566,288.55         2,563,856.18           Total Current Assets         10,364,763.93         10,404,983.78           Fixed Assets         1900 · Water System         12,307,942.91         12,255,295.87           1910 · Construction in Progress         295,184.86         73,835.95           1915 · Office Building & Improvements         440,291.33         419,761.43           1970 · Office Equipment & Fixtures         93,467.05         93,467.05           1980 · District Vehicles         117,577.39         117,577.39           1995 · Idle Assets         43,400.00         43,400.00           1998 · Less Accum Depr	Total Checking/Savings	7,714,718.47	7,830,783.93
Total Accounts Receivable         83,756.91         10,343.67           Other Current Assets         1292 · Accounts Rec - USDA Loan         1,988,523.73         1,988,523.73           1291 · Accounts Rec - Orchard Acres         296,431.41         296,431.41           Prepaid Insurance         20,962.52         14,297.14           128 · Inventory         77,997.68         77,997.68           1200.1 · Accounts ReceivableUBMax         182,873.21         187,106.22           1201.9 · Less Allowance for doubtful Acc         -500.00         -500.00           Total Other Current Assets         2,566,288.55         2,563,856.18           Total Current Assets         10,364,763.93         10,404,983.78           Fixed Assets         100 · Water System         12,307,942.91         12,255,295.87           1910 · Construction in Progress         295,184.86         73,835.95           1915 · Office Building & Improvements         440,291.33         419,761.43           1970 · Office Equipment & Fixtures         93,467.05         93,467.05           1980 · District Vehicles         117,577.39         117,577.39           1995 · Idle Assets         43,400.00         43,400.00           1998 · Less Accum Depr Idle Assets         42,400.00         -7,351,127.75           Total Fixed Assets <td></td> <td></td> <td></td>			
Other Current Assets       1292 · Accounts Rec - USDA Loan       1,988,523.73       1,988,523.73         1291 · Accounts Rec - Orchard Acres       296,431.41       296,431.41         Prepaid Insurance       20,962.52       14,297.14         128 · Inventory       77,997.68       77,997.68         1200.1 · Accounts ReceivableUBMax       182,873.21       187,106.22         1201.9 · Less Allowance for doubtful Acc       -500.00       -500.00         Total Other Current Assets       2,566,288.55       2,563,856.18         Total Current Assets       10,364,763.93       10,404,983.78         Fixed Assets       10,364,763.93       10,404,983.78         1910 · Construction in Progress       295,184.86       73,835.95         1915 · Office Building & Improvements       440,291.33       419,761.43         1970 · Office Equipment & Fixtures       93,467.05       93,467.05         1980 · District Vehicles       117,577.39       117,577.39         1990 · Land and Easements       331,195.78       331,195.78         1995 · Idle Assets       43,400.00       43,400.00         1999 · Less Accum Depr Idle Assets       -42,400.00       -7,908,446.75       -7,351,127.75         Total Fixed Assets       5,678,212.57       5,941,005.72         Other A	1200 · Accounts Rec - Spec Proj/Taxes	83,756.91	10,343.67
1292 · Accounts Rec - USDA Loan       1,988,523.73       1,988,523.73         1291 · Accounts Rec - Orchard Acres       296,431.41       296,431.41         Prepaid Insurance       20,962.52       14,297.14         128 · Inventory       77,997.68       77,997.68         1200.1 · Accounts ReceivableUBMax       182,873.21       187,106.22         1201.9 · Less Allowance for doubtful Acc       -500.00       -500.00         Total Other Current Assets       2,566,288.55       2,563,856.18         Total Current Assets       10,364,763.93       10,404,983.78         Fixed Assets       1900 · Water System       12,307,942.91       12,255,295.87         1910 · Construction in Progress       295,184.86       73,835.95         1915 · Office Building & Improvements       440,291.33       419,761.43         1970 · Office Equipment & Fixtures       93,467.05       93,467.05         1980 · District Vehicles       117,577.39       117,577.39         1990 · Land and Easements       331,195.78       331,195.78         1995 · Idle Assets       43,400.00       43,400.00         1999 · Less Accum Depr Idle Assets       -7,908,446.75       -7,351,127.75         Total Fixed Assets       5,678,212.57       5,941,005.72         Other Assets       136,91	Total Accounts Receivable	83,756.91	10,343.67
1291 · Accounts Rec - Orchard Acres       296,431.41       296,431.41         Prepaid Insurance       20,962.52       14,297.14         128 · Inventory       77,997.68       77,997.68         1200.1 · Accounts ReceivableUBMax       182,873.21       187,106.22         1201.9 · Less Allowance for doubtful Acc       -500.00       -500.00         Total Other Current Assets       2,566,288.55       2,563,856.18         Total Current Assets       10,364,763.93       10,404,983.78         Fixed Assets         1900 · Water System       12,307,942.91       12,255,295.87         1910 · Construction in Progress       295,184.86       73,835.95         1915 · Office Building & Improvements       440,291.33       419,761.43         1970 · Office Equipment & Fixtures       93,467.05       93,467.05         1980 · District Vehicles       117,577.39       117,577.39         1990 · Land and Easements       331,195.78       331,195.78         1995 · Idle Assets       43,400.00       42,400.00         1999 · Less Accum Depr Idle Assets       -42,400.00       -42,400.00         1999 · Less Accumuated Depreciation       -7,908,446.75       -7,351,127.75         Total Fixed Assets       5,678,212.57       5,941,005.72 </td <td>Other Current Assets</td> <td></td> <td></td>	Other Current Assets		
1291 · Accounts Rec - Orchard Acres       296,431.41       296,431.41         Prepaid Insurance       20,962.52       14,297.14         128 · Inventory       77,997.68       77,997.68         1200.1 · Accounts Receivable—UBMax       182,873.21       187,106.22         1201.9 · Less Allowance for doubtful Acc       -500.00       -500.00         Total Other Current Assets       2,566,288.55       2,563,856.18         Total Current Assets       10,364,763.93       10,404,983.78         Fixed Assets         1900 · Water System       12,307,942.91       12,255,295.87         1910 · Construction in Progress       295,184.86       73,835.95         1915 · Office Building & Improvements       440,291.33       419,761.43         1970 · Office Equipment & Fixtures       93,467.05       93,467.05         1980 · District Vehicles       117,577.39       117,577.39         1990 · Land and Easements       331,195.78       331,195.78         1995 · Idle Assets       43,400.00       42,400.00         1999 · Less Accum Depr Idle Assets       -42,400.00       -42,400.00         1999 · Less Accumuated Depreciation       -7,908,446.75       -7,351,127.75         Total Fixed Assets       5,678,212.57       5,941,005.72 <td>1292 · Accounts Rec - USDA Loan</td> <td>1,988,523.73</td> <td>1,988,523.73</td>	1292 · Accounts Rec - USDA Loan	1,988,523.73	1,988,523.73
128 · Inventory       77,997.68       77,997.68         1200.1 · Accounts ReceivableUBMax       182,873.21       187,106.22         1201.9 · Less Allowance for doubtful Acc       -500.00       -500.00         Total Other Current Assets       2,566,288.55       2,563,856.18         Total Current Assets       10,364,763.93       10,404,983.78         Fixed Assets       1900 · Water System       12,307,942.91       12,255,295.87         1910 · Construction in Progress       295,184.86       73,835.95         1915 · Office Building & Improvements       440,291.33       419,761.43         1970 · Office Equipment & Fixtures       93,467.05       93,467.05         1980 · District Vehicles       117,577.39       117,577.39         1990 · Land and Easements       331,195.78       331,195.78         1995 · Idle Assets       43,400.00       43,400.00         1998 · Less Accum Depr Idle Assets       42,400.00       -7,351,127.75         Total Fixed Assets       5,678,212.57       5,941,005.72         Other Assets       136,914.00       136,914.00         Total Other Assets       136,914.00       136,914.00	1291 · Accounts Rec - Orchard Acres	296,431.41	296,431.41
1200.1 · Accounts ReceivableUBMax       182,873.21       187,106.22         1201.9 · Less Allowance for doubtful Acc       -500.00       -500.00         Total Other Current Assets       2,566,288.55       2,563,856.18         Total Current Assets       10,364,763.93       10,404,983.78         Fixed Assets       1900 · Water System       12,307,942.91       12,255,295.87         1910 · Construction in Progress       295,184.86       73,835.95         1915 · Office Building & Improvements       440,291.33       419,761.43         1970 · Office Equipment & Fixtures       93,467.05       93,467.05         1980 · District Vehicles       117,577.39       117,577.39         1990 · Land and Easements       331,195.78       331,195.78         1995 · Idle Assets       43,400.00       43,400.00         1998 · Less Accum Depr Idle Assets       -42,400.00       -42,400.00         1999 · Less Accumuated Depreciation       -7,908,446.75       -7,351,127.75         Total Fixed Assets       5,678,212.57       5,941,005.72         Other Assets       Deferred Outflow of Resources       136,914.00       136,914.00         Total Other Assets       136,914.00       136,914.00	Prepaid Insurance	20,962.52	14,297.14
1201.9 · Less Allowance for doubtful Acc         -500.00         -500.00           Total Other Current Assets         2,566,288.55         2,563,856.18           Total Current Assets         10,364,763.93         10,404,983.78           Fixed Assets         1900 · Water System         12,307,942.91         12,255,295.87           1910 · Construction in Progress         295,184.86         73,835.95           1915 · Office Building & Improvements         440,291.33         419,761.43           1970 · Office Equipment & Fixtures         93,467.05         93,467.05           1980 · District Vehicles         117,577.39         117,577.39           1990 · Land and Easements         331,195.78         331,195.78           1995 · Idle Assets         43,400.00         43,400.00           1998 · Less Accum Depr Idle Assets         -42,400.00         -42,400.00           1999 · Less Accumuated Depreciation         -7,908,446.75         -7,351,127.75           Total Fixed Assets         5,678,212.57         5,941,005.72           Other Assets         136,914.00         136,914.00           Total Other Assets         136,914.00         136,914.00	128 · Inventory	77,997.68	77,997.68
Total Other Current Assets         2,566,288.55         2,563,856.18           Total Current Assets         10,364,763.93         10,404,983.78           Fixed Assets         1900 · Water System         12,307,942.91         12,255,295.87           1910 · Construction in Progress         295,184.86         73,835.95           1915 · Office Building & Improvements         440,291.33         419,761.43           1970 · Office Equipment & Fixtures         93,467.05         93,467.05           1980 · District Vehicles         117,577.39         117,577.39           1990 · Land and Easements         331,195.78         331,195.78           1995 · Idle Assets         43,400.00         43,400.00           1998 · Less Accum Depr Idle Assets         -42,400.00         -42,400.00           1999 · Less Accumuated Depreciation         -7,908,446.75         -7,351,127.75           Total Fixed Assets         5,678,212.57         5,941,005.72           Other Assets         136,914.00         136,914.00           Total Other Assets         136,914.00         136,914.00			
Total Current Assets       10,364,763.93       10,404,983.78         Fixed Assets       1900 · Water System       12,307,942.91       12,255,295.87         1910 · Construction in Progress       295,184.86       73,835.95         1915 · Office Building & Improvements       440,291.33       419,761.43         1970 · Office Equipment & Fixtures       93,467.05       93,467.05         1980 · District Vehicles       117,577.39       117,577.39         1990 · Land and Easements       331,195.78       331,195.78         1995 · Idle Assets       43,400.00       43,400.00         1998 · Less Accum Depr Idle Assets       -42,400.00       -42,400.00         1999 · Less Accumuated Depreciation       -7,908,446.75       -7,351,127.75         Total Fixed Assets       5,678,212.57       5,941,005.72         Other Assets       136,914.00       136,914.00         Total Other Assets       136,914.00       136,914.00	1201.9 · Less Allowance for doubtful Acc	-500.00	-500.00
Fixed Assets       1900 · Water System       12,307,942.91       12,255,295.87         1910 · Construction in Progress       295,184.86       73,835.95         1915 · Office Building & Improvements       440,291.33       419,761.43         1970 · Office Equipment & Fixtures       93,467.05       93,467.05         1980 · District Vehicles       117,577.39       117,577.39         1990 · Land and Easements       331,195.78       331,195.78         1995 · Idle Assets       43,400.00       43,400.00         1998 · Less Accum Depr Idle Assets       -42,400.00       -42,400.00         1999 · Less Accumuated Depreciation       -7,908,446.75       -7,351,127.75         Total Fixed Assets       5,678,212.57       5,941,005.72         Other Assets       136,914.00       136,914.00         Total Other Assets       136,914.00       136,914.00	Total Other Current Assets	2,566,288.55	2,563,856.18
1900 · Water System       12,307,942.91       12,255,295.87         1910 · Construction in Progress       295,184.86       73,835.95         1915 · Office Building & Improvements       440,291.33       419,761.43         1970 · Office Equipment & Fixtures       93,467.05       93,467.05         1980 · District Vehicles       117,577.39       117,577.39         1990 · Land and Easements       331,195.78       331,195.78         1995 · Idle Assets       43,400.00       43,400.00         1998 · Less Accum Depr Idle Assets       -42,400.00       -42,400.00         1999 · Less Accumuated Depreciation       -7,908,446.75       -7,351,127.75         Total Fixed Assets       5,678,212.57       5,941,005.72         Other Assets       136,914.00       136,914.00         Total Other Assets       136,914.00       136,914.00	Total Current Assets	10,364,763.93	10,404,983.78
1910 · Construction in Progress       295,184.86       73,835.95         1915 · Office Building & Improvements       440,291.33       419,761.43         1970 · Office Equipment & Fixtures       93,467.05       93,467.05         1980 · District Vehicles       117,577.39       117,577.39         1990 · Land and Easements       331,195.78       331,195.78         1995 · Idle Assets       43,400.00       43,400.00         1998 · Less Accum Depr Idle Assets       -42,400.00       -42,400.00         1999 · Less Accumuated Depreciation       -7,908,446.75       -7,351,127.75         Total Fixed Assets       5,678,212.57       5,941,005.72         Other Assets       136,914.00       136,914.00         Total Other Assets       136,914.00       136,914.00	Fixed Assets		
1915 · Office Building & Improvements       440,291.33       419,761.43         1970 · Office Equipment & Fixtures       93,467.05       93,467.05         1980 · District Vehicles       117,577.39       117,577.39         1990 · Land and Easements       331,195.78       331,195.78         1995 · Idle Assets       43,400.00       43,400.00         1998 · Less Accum Depr Idle Assets       -42,400.00       -42,400.00         1999 · Less Accumuated Depreciation       -7,908,446.75       -7,351,127.75         Total Fixed Assets       5,678,212.57       5,941,005.72         Other Assets       136,914.00       136,914.00         Total Other Assets       136,914.00       136,914.00	1900 · Water System	12,307,942.91	12,255,295.87
1970 · Office Equipment & Fixtures       93,467.05       93,467.05         1980 · District Vehicles       117,577.39       117,577.39         1990 · Land and Easements       331,195.78       331,195.78         1995 · Idle Assets       43,400.00       43,400.00         1998 · Less Accum Depr Idle Assets       -42,400.00       -42,400.00         1999 · Less Accumuated Depreciation       -7,908,446.75       -7,351,127.75         Total Fixed Assets       5,678,212.57       5,941,005.72         Other Assets       136,914.00       136,914.00         Total Other Assets       136,914.00       136,914.00		295,184.86	73,835.95
1980 · District Vehicles       117,577.39       117,577.39         1990 · Land and Easements       331,195.78       331,195.78         1995 · Idle Assets       43,400.00       43,400.00         1998 · Less Accum Depr Idle Assets       -42,400.00       -42,400.00         1999 · Less Accumuated Depreciation       -7,908,446.75       -7,351,127.75         Total Fixed Assets       5,678,212.57       5,941,005.72         Other Assets       136,914.00       136,914.00         Total Other Assets       136,914.00       136,914.00			
1990 · Land and Easements       331,195.78       331,195.78         1995 · Idle Assets       43,400.00       43,400.00         1998 · Less Accum Depr Idle Assets       -42,400.00       -42,400.00         1999 · Less Accumuated Depreciation       -7,908,446.75       -7,351,127.75         Total Fixed Assets       5,678,212.57       5,941,005.72         Other Assets       Deferred Outflow of Resources       136,914.00       136,914.00         Total Other Assets       136,914.00       136,914.00			
1995 · Idle Assets       43,400.00       43,400.00         1998 · Less Accum Depr Idle Assets       -42,400.00       -42,400.00         1999 · Less Accumuated Depreciation       -7,908,446.75       -7,351,127.75         Total Fixed Assets       5,678,212.57       5,941,005.72         Other Assets       Deferred Outflow of Resources       136,914.00       136,914.00         Total Other Assets       136,914.00       136,914.00			
1998 · Less Accum Depr Idle Assets       -42,400.00       -42,400.00         1999 · Less Accumuated Depreciation       -7,908,446.75       -7,351,127.75         Total Fixed Assets       5,678,212.57       5,941,005.72         Other Assets       Deferred Outflow of Resources       136,914.00       136,914.00         Total Other Assets       136,914.00       136,914.00			
1999 · Less Accumuated Depreciation       -7,908,446.75       -7,351,127.75         Total Fixed Assets       5,678,212.57       5,941,005.72         Other Assets         Deferred Outflow of Resources         136,914.00         136,914.00         136,914.00         136,914.00			
Total Fixed Assets         5,678,212.57         5,941,005.72           Other Assets         136,914.00         136,914.00           Total Other Assets         136,914.00         136,914.00			
Other Assets         136,914.00         136,914.00           Deferred Outflow of Resources         136,914.00         136,914.00           Total Other Assets         136,914.00         136,914.00	1999 · Less Accumuated Depreciation	-7,908,446.75	-7,351,127.75
Deferred Outflow of Resources         136,914.00         136,914.00           Total Other Assets         136,914.00         136,914.00	Total Fixed Assets	5,678,212.57	5,941,005.72
Total Other Assets 136,914.00 136,914.00			,
	Deterred Outflow of Resources	136,914.00	136,914.00
TOTAL ASSETS 16,179,890.50 16,482,903.50	Total Other Assets	136,914.00	136,914.00
	TOTAL ASSETS	16,179,890.50	16,482,903.50

11:01 AM 08/18/23 **Accrual Basis** 

# Aromas Water District Balance Sheet Prev Year Comparison As of July 31, 2023

	Jul 31, 23	Jul 31, 22
LIABILITIES & EQUITY		
Liabilities		
Current Liabilities Accounts Payable		
2000 · Accounts Payable	13,658.06	39,646.02
Total Accounts Payable	13,658.06	39,646.02
Credit Cards		
First Bankcard - S Smith #0239	167.55	965.95
First Bankcard - E Giron #1086	0.00	99.93
First Bankcard -R.Johnson #8178	242.80	715.27
First Bankcard-L Coombes #3294	0.00	532.54
First Bankcard - D DeAlba #2486	281.60	1,180.15
Valero Fleet	0.00	315.76
Total Credit Cards	691.95	3,809.60
Other Current Liabilities		
Accrued Sick Payable	5,016.44	5,016.44
Accrued Wages Payable	19,565.97	19,565.97
Current Portion UB OAWA	15,000.00	15,000.00
Current Portion USDA Oakridge	40,000.00	37,250.00
Current Portion City National	90,167.32	87,521.00
Current Portion Truist	157,549.00	0.00
2100 · Payroll Liabilities Deferred Inflows- Actuarial	151.68	94.08
CUSTOMER DEPOSITS	335,224.00	335,224.00
Connection Deposits Payable	33,000.00	19,500.00
Hydrant Meter Deposit	17,800.00	7,800.00
Total CUSTOMER DEPOSITS	50,800.00	27,300.00
Accrued Vacation Payable	44,338.03	44,338.03
Interest Payable	68,516.73	68,516.73
PVWMA Payable	15,887.10	16,812.26
Total Other Current Liabilities	842,216.27	656,638.51
Total Current Liabilities	856,566.28	700,094.13
Long Term Liabilities		
Truist Bank	5,322,658.00	5,635,404.00
2392 · Long-term Debt - USDA (Oakrdge)	2,356,489.90	2,396,489.90
2391 Long-term Debt - Orchard Acres	350,000.00	365,000.00
GASB 68 Pension Liability	384,014.00	384,014.00
City National Bank	604,903.75	693,136.71
Total Long Term Liabilities	9,018,065.65	9,474,044.61
Total Liabilities	9,874,631.93	10,174,138.74
Equity		
Investment in Capital Assets	6,420,006.53	6,420,006.53
Unrestricted Net Assets	2,570,802.44	2,618,538.53
Allocation of Net Assets	-2,637,574.59	-2,637,574.59
Net Income	-47,975.81	-92,205.71
Total Equity	6,305,258.57	6,308,764.76
TOTAL LIABILITIES & EQUITY	16,179,890.50	16,482,903.50

# Aromas Water District Profit & Loss Budget Performance

July 2023

ccruai Basis		July 2023			
	Jul 23	Budget	Jul 23	YTD Budget	Annual Budget
Ordinary Income/Expense					
Income 303 · Water Revenue 307 · Bulk Water 302 · Connection	164,717.12 2,119.00 47,740.00	160,000.00 800.00 0.00	164,717.12 2,119.00 47,740.00	160,000.00 800.00 0.00	1,584,700.00 9,600.00 85,700.00
301 · Taxes Rcvd - AWD 3090 · Oakridge / OAWA Assess 301 · Taxes Rcvd - AWD - Other	0.00 0.00	0.00 0.00	0.00 0.00	0.00 0.00	178,400.00 76,000.00
Total 301 · Taxes Rcvd - AWD	0.00	0.00	0.00	0.00	254,400.00
304 · Other Office Income & Reimbur 306 · Interest 312 · Grant Revenue	0.00 18,768.16 0.00	125.00 12,500.00 0.00	0.00 18,768.16 0.00	125.00 12,500.00 0.00	1,500.00 150,000.00 1,000.00
Total Income	233,344.28	173,425.00	233,344.28	173,425.00	2,086,900.00
Gross Profit	233,344.28	173,425.00	233,344.28	173,425.00	2,086,900.00
Expense Operations 403 · Fuel 404 · Truck Maint 431 · System Repair & Maint 463 · Water Analysis 464 · Water Treatment 468 · Tools	2,035.17 1,473.51 9,045.70 942.00 3,586.01 4,082.60	2,000.00 650.00 12,500.00 625.00 3,500.00 265.00	2,035.17 1,473.51 9,045.70 942.00 3,586.01 4,082.60	2,000.00 650.00 12,500.00 625.00 3,500.00 265.00	24,000.00 8,000.00 125,000.00 7,500.00 27,000.00 3,200.00
470 · Public Outreach / Annexation	400.00	1,900.00	400.00	1,900.00	25,000.00
Total Operations	21,564.99	21,440.00	21,564.99	21,440.00	219,700.00
Power  449.75 · 388 Blohm, # C  449.5 · 388 Blohm, A & B Office  461.5 · RLS Tank Booster  447 · Leo Ln Booster  448 · Aimee Mdws Well  451 · Marshall Corp Yard  452 · Rea Booster @ Seely  454 · Carr Booster  458 · Pleasant Acres Well  459 · Seely Booster @ Carpenteria  460 · San Juan Well  461 · Cole Tank  462 · Rea Tank  465 · Lwr Oakridge Boost  465.5 · Upper Oakridge Booster  466 · Pine Tree Tank  Total Power  Payroll  Gross  Comp FICA  Comp MCARE	33.00 25.59 9.85 43.74 10.85 109.36 43.22 427.62 63.74 2,261.47 3,946.98 8.33 8.63 79.00 0.00 7.75 7,079.13 38,856.22 2,409.13 563.41	44.00 79.00 6.00 55.00 6.00 32.00 62.50 625.00 100.00 2,200.00 4,200.00 6.00 92.00 0.00 8.00 7,521.50	33.00 25.59 9.85 43.74 10.85 109.36 43.22 427.62 63.74 2,261.47 3,946.98 8.33 8.63 79.00 0.00 7.75 7,079.13 38,856.22 2,409.13 563.41	44.00 79.00 6.00 55.00 6.00 32.00 62.50 625.00 100.00 2,200.00 4,200.00 6.00 92.00 0.00 8.00 7,521.50	525.00 950.00 75.00 660.00 75.00 385.00 750.00 7,500.00 1,200.00 3,000.00 65,890.00 75.00 1,106.00 440.00 100.00 82,806.00 509,575.00 31,594.00 7,389.00
Comp SUI -	59.63	182.00	59.63	182.00	2,188.00
Total Payroll  Employee / Labor Costs  407 · Outside Services  408 · Uniform Allowance  409 · Workers Comp  410 · Health Ins  474 · Education  477 · Retirement	41,888.39 100.43 0.00 718.09 7,528.77 0.00 63,534.12	42,731.00 3,750.00 333.00 1,297.00 7,530.00 667.00 64,650.00	41,888.39 100.43 0.00 718.09 7,528.77 0.00 63,534.12	42,731.00 3,750.00 333.00 1,297.00 7,530.00 667.00 64,650.00	45,000.00 4,000.00 15,562.00 90,360.00 8,000.00 119,162.00
Total Employee / Labor Costs	71,881.41	78,227.00	71,881.41	78,227.00	282,084.00
Office 440 · Misc Exp 444 · Postage 445 · Office Supplies 446 · Office Eqpmt and Maint	-57.84 398.06 49.64 152.51	403.00 367.00 367.00 250.00	-57.84 398.06 49.64 152.51	403.00 367.00 367.00 250.00	4,840.00 4,400.00 4,400.00 10,000.00
Total Office	542.37	1,387.00	542.37	1,387.00	23,640.00
Communications 455 · Phone, Off 456 · Telemetry 457 · Answ Serv/Cellular Phone	566.91 694.97 268.22	417.00 550.00 350.00	566.91 694.97 268.22	417.00 550.00 350.00	5,000.00 6,600.00 4,200.00

10:59 AM 08/18/23 Accrual Basis

# Aromas Water District Profit & Loss Budget Performance

July 2023

	Jul 23	Budget	Jul 23	YTD Budget	Annual Budget
Total Communications	1,530.10	1,317.00	1,530.10	1,317.00	15,800.00
Administrative & General					
4591 · Admin Fee (Bond Admin N	0.00	0.00	0.00	0.00	5,200.00
4590 · Bond Interest Exp - Assess	0.00	0.00	0.00	0.00	121,000.00
417 · Capital Loan Interest	84,209.59	84,219.00	84,209.59	84,219.00	187,310.00
467 - Depreciation Reserve	40,133.00	40,133.00	40,133.00	40,133.00	481,594.00
405 · Election	0.00	42.00	0.00	42.00	500.00
406 · Liability Ins	2,329.41	1,667.00	2,329.41	1,667.00	20,000.00
420 · Legal Fees	1,400.00	1,417.00	1,400.00	1,417.00	17,000.00
422 · Bank Charges	-42.00	167.00	-42.00	167.00	2,000.00
423 · Litigation Contingency	0.00	2,917.00	0.00	2,917.00	35,000.00
425 · Audit	4,518.00	1,210.00	4,518.00	1,210.00	14,520.00
471 · Bad Debts	3,785.37	42.00	3,785.37	42.00	500.00
473 · Memberships	500.33	455.00	500.33	455.00	27,500.00
Total Administrative & General	136,833.70	132,269.00	136,833.70	132,269.00	912,124.00
Total Expense	281,320.09	284,892.50	281,320.09	284,892.50	2,086,900.00
Net Ordinary Income	-47,975.81	-111,467.50	-47,975.81	-111,467.50	0.00
Net Income	-47,975.81	-111,467.50	-47,975.81	-111,467.50	0.00

# Aromas Water District Monthly Expenditures July 18 through August 14, 2023

Date	Num	Name	Amount
US Checking	1715		
07/19/2023	NSF	Bill Adjustment Report	-191.98
07/19/2023	NSF	Bill Adjustment Report	-114.79
07/19/2023	NSF	Bill Adjustment Report	-49.74
07/19/2023	NSF	Bill Adjustment Report	-23.80
07/21/2023	EFT	Google	-18.00
07/24/2023	EFT	Intuit	-75.43
07/24/2023	19386	A Tool Shed Rentals	-627.20
07/24/2023	19387	ACWA JPIA	-9,873.10
07/24/2023	19388	Bond Pavement Solutions Inc	-8,771.00
07/24/2023	19389	Core & Main (Formerly HD Supply)	-162.49
07/24/2023	19390	Mid Valley Supply	-1,366.10
07/24/2023	19391	Rob Johnson	-50.00
07/24/2023	19392	Underground Service Alert (811)	-500.33
07/24/2023	19393	Xerox Corp	-10.01
07/26/2023	E-pay	Employment Development Dept	-114.27
07/26/2023	19396	Armer Grading & Paving	-2,900.00
07/26/2023	19397	Core & Main (Formerly HD Supply)	-198.56
07/26/2023	19398	Green Rubber Kennedy	-512.73
07/26/2023	19399	MNS Engineers Inc.	-2,987.50
07/26/2023	19400	Streamline	-100.00
07/26/2023	19401	Truist Governmental Finance	0.00
07/26/2023	19402	Viking Septic	-460.00
07/26/2023	Pd online	Verizon Wireless	-91.23
07/20/2023	EFT	QuickBooks Payroll Service	-7,057.57
07/27/2023	19403	Truist Governmental Finance	-162,391.59
07/27/2023	19404	Rob Johnson	-62.53
07/28/2023	DD1969	Bowman (P), Naomi	0.00
07/28/2023	19394	DeAlba (P), David	-3,584.53
07/28/2023	DD1970	Giron (P), Ester	0.00
07/28/2023	DD1970 DD1971	Hurst (P), Cooky	0.00
07/28/2023	DD1971 DD1972	Johnson (P), Robert L	0.00
07/28/2023	19395	Smith (P), Shaun	-1,896.52
07/28/2023	E-pay	Employment Development Dept	-817.89
07/28/2023	E-pay	United States Treasury (EFTPS)	-4,395.50
07/28/2023	EFT	CalPERS	-3,233.76
07/28/2023	EFT	CalPERS	-1,102.04
07/31/2023	19405	Armer Grading & Paving	-950.00
07/31/2023	Pd online	PG&E	-8,745.65
07/31/2023	Pd online	First Bankcard	-6,482.58
07/31/2023	Pd online	Valero Fleet	-164.49
07/31/2023	19406	CALNET3	-686.91
07/31/2023	19407	Core & Main (Formerly HD Supply)	-105.26
07/31/2023	19408	CSSC	-124.00
07/31/2023	19409	Mid Valley Supply	-1,024.57
07/31/2023	19410	Monterey Bay Solutions, LLC	-225.00
07/31/2023	Pd w/credit	P G & E	0.00
07/31/2023	Pd w/credit	PG&E	0.00
08/02/2023	19411	USPO	-132.00
08/02/2023	19411	USPO	-132.00
08/02/2023	19412	A.L. Lease Co.	-275.53 -106.76
08/02/2023	19413		-400.00
		Aromas Water District (Petty Cash) BAVCO	
08/02/2023	19415 19416		-549.92 4.518.00
08/02/2023 08/02/2023	19416 10417	C.J. Brown & Company CPAs Wright Bros. Industrial Supply	-4,518.00 -87.54
00/02/2023	19417	Wright Bros Industrial Supply	-07.04

# Aromas Water District Monthly Expenditures July 18 through August 14, 2023

Date	Num	Name	Amount
08/02/2023	EFT	Google	-18.00
08/07/2023	19418	Recology San Benito County	-63.59
08/07/2023	19419	Salinas Pump Company	-12,000.00
08/09/2023	Pd online	PG&E	-4,194.85
08/10/2023	EFT	QuickBooks Payroll Service	-8,777.21
08/11/2023	DD1973	Bowman (P), Naomi	0.00
08/11/2023	19420	DeAlba (P), David	-3,841.69
08/11/2023	DD1974	Giron (P), Ester	0.00
08/11/2023	DD1976	Johnson (P), Robert L	0.00
08/11/2023	19421	Smith (P), Shaun	-2,088.44
08/11/2023	DD1975	Hurst (P), Cooky	0.00
08/11/2023	DD1977	Capron (P), Seth	0.00
08/11/2023	19422	Holman (P), Wayne R	-244.18
08/11/2023	DD1978	Morris (C), Vicki	0.00
08/11/2023	DD1979	Norton (P), K W	0.00
08/11/2023	EFT	CalPERS	-112.95
08/11/2023	EFT	CalPERS	-3,236.55
08/11/2023	19423	ACWA JPIA, Emp. Ben. Prog.	-7,528.77
08/11/2023	19424	BAVCO	-560.32
08/11/2023	19425	Charter Communications - Spectrum	-107.98
08/11/2023	19426	Core & Main (Formerly HD Supply)	-27.80
08/11/2023	19427	County of Monterey	-31.00
08/11/2023	19428	Ferguson Waterworks	-792.94
08/11/2023	19429	Mid Valley Supply	-2,049.15
08/11/2023	19430	MNS Engineers Inc.	-5,647.00
08/11/2023	19431	Shaun Smith	-52.40
08/11/2023	E-pay	United States Treasury (EFTPS)	-4,846.24
08/14/2023	E-pay	Employment Development Dept	-917.67
08/14/2023	E-pay	United States Treasury (EFTPS)	0.00
08/14/2023	19432	Green Rubber Kennedy	-14.30
08/14/2023	19433	Luhdorff & Scalmanini Consulting Engineer	-448.50
08/14/2023	19434	Robert E. Bosso	-1,400.00
08/14/2023	19435	Streamline	-126.00
08/14/2023	19436	Wright Bros Industrial Supply	-129.17
08/14/2023	19437	XIO, INC.	-474.00
08/14/2023	Pd online	PG&E	-246.54
Total US Ched	cking 1715		-298,295.64
TOTAL			-298,295.64